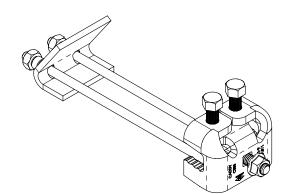
CSBS3, CSBS4, CSBS5 **Double Side Flange Attachments**

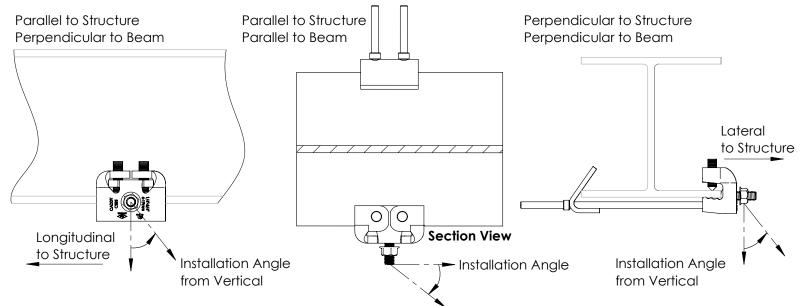
*Part Number		Flange Thickness		Flange Width	
Global	Article	Inch	mm	Inch	mm
CSBS3	404507	1/4 to 3/4	6 to 19	4 to 8-1/2	100 to 215
CSBS4	404508	1/4103/4		4 to 14-1/2	100 to 365
CSBS5	404509	3/4 to 1-1/4	19 to 31	4 to 18	100 to 455

*Part Number are EG Plating. Other Coatings are available.

The required type, number and size of fasteners used for the structure attachment fitting shall be in accordance with NFPA 13.

Sway brace assemblies are intended to be installed in accordance with NFPA 13 and the manufacturer's installation instructions.





UL Loads (Listed for Structural Attachment)							
Part Number		Structure	Flange Thickness			Perpendicular to Structure	Parallel to Structure
Global	Global Article Attachment Fittin		Inch	mm	Perpendicular to Beam	Perpendicular to Beam	Parallel to Beam
CSBS3 404507	CSBU1	1/4 to 5/16	6 to 8	1,500 lb (6,672 N)			
		3/8 to 3/4	8 to 19	1,885 lb (8,385 N)			
		CSBURC12	1/4 to 3/4	19 to 31	1,100 lb (4,893 N)		
CSBS4 404508	CSBUI	CSBU1 1/4 to 5/16 6 to 8 1,500 lb (6,6		1,500 lb (6,672 N)	,672 N)		
	404508	CSDUT	3/8 to 3/4	8 to 19	1,885 lb (8,385 N)		
		CSBURC12	1/4 to 3/4	19 to 31	1,100 lb (4,893 N)		
CSBS5 404509	404500	CSBU1	3/4 to 1-1/4	19 to 31	1,704 lb (7,580 N)		
	CSBURC12	3/410 1-1/4	171031	1,100 lb (4,893 N)			

Structure Attachment Fittings are not included with the CSBS3, CSBS4 or the CSBS5 1. WARNING:

RNING: nVent products shall be installed and used only as indicated in nVent product instruction sheets and training materials. Instruction sheets are available at <u>www.nVent.com</u> and from your nVent customer service representative. nVent products must never be used for a purpose other than the purpose for which they were designed or in a manner that exceeds specified load ratings. All instructions must be <u>completely</u> followed to ensure proper and safe installation and performance. Improper installation, misuse, misapplication or other failure to completely follow nVent's instructions and warnings may cause product malfunction, property damage, serious bodily injury and/or death, and void your warranty. Products that are manufactured using spring steel components shall be used only in a non-corrosive indoor environment. All pipe supports, hangers, intermediate components and structural attachments must ONLY be used as described herein and are NEVER to be used for any other purpose.

NOTE: All load ratings are for static conditions and do not account for dynamic loading such as wind, water or seismic loads, unless otherwise noted.

The customer is responsible for:

a. Conformance to all governing codes. b. The integrity of structures to which the products are attached, including their capability of safely accepting the loads imposed, as evaluated by a qualified engineer. c. Using appropriate industry standard hardware as noted above.

CFS542_F

SAFETY INSTRUCTIONS: All governing codes and regulations and those required by the job site must be observed. Always use appropriate safety equipment such as eye protection, hard hat, and gloves as appropriate to the application.



nVent, nVent CADDY, nVent ERICO Cadweld, nVent ERICO Critec, nVent ERICO, nVent ERIFLEX, and nVent LENTON are owned by nVent or its global affiliates. All other trademarks are the property of their respective owners. nVent reserves the right to change specifications without prior notice.

TECHNICAL SUPPORT: www.nVent.com

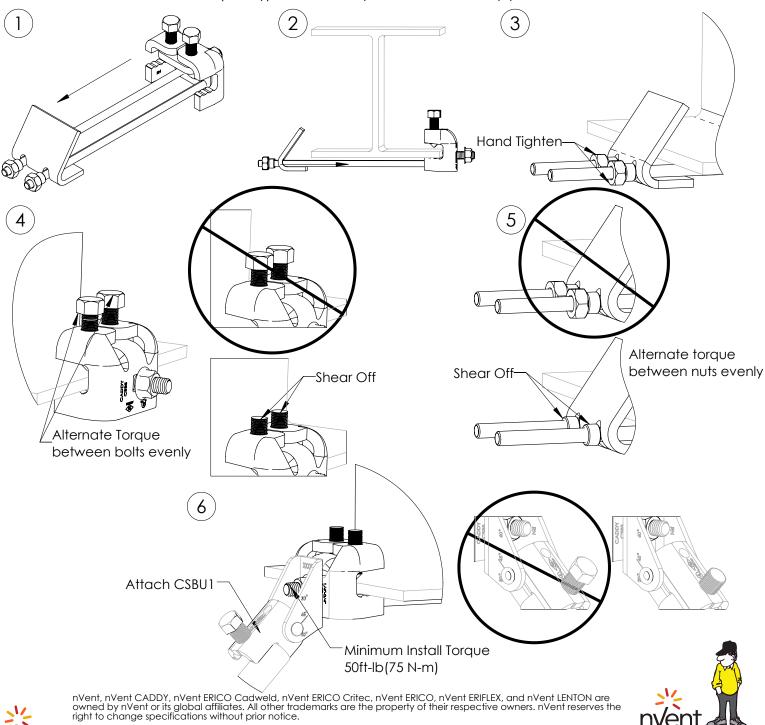
1 OF 2

© 2016-2020 nVent All Rights Reserved

INSTRUCTION SHEET

Part Number			FM Horizontal Load Ratings				
Global	Article	Orientation	Installation Angle				
			30° - 44°	45° - 59°	60° - 74°	75° - 90°	
CSBS3	404507		1,180 lb	2,210 lb	2,830 lb	2,940 lb	
CSBS4	404508	Lateral	(5,240 N)	(9,830 N)	(12,580 N)	(13,070 N)	
CSBS5	404509	LUIGIUI	1,220 lb (5,420 N)	2,140 lb (9,510 N)	2,580 lb (11,470 N)	2,870 lb (12,760 N)	
CSBS3	404507		820 lb	1,380 lb	2,080 lb	3,010 lb	
CSBS4	404508	Longitudinal	(3,640 N)	(6,130 N)	(9,250 N)	(13,380 N)	
CSBS5	404509		1,100 lb (4,890 N)	1,820 lb (8,090 N)	2,190 lb (9,740 N)	2,680 lb (11,920 N)	

1. FM Approved when used with 1", 1-1/4", 1-1/2", or 2" (DN25, DN32, DN40, DN50) NPS Schedule 40, GB/T 3091, EN10255 (Heavy), AS1074 Heavy or JIS G3454 brace pipe.





TECHNICAL SUPPORT:

www.nVent.com

CFS542_F

2 OF 2 © 2016-2020

CADDY