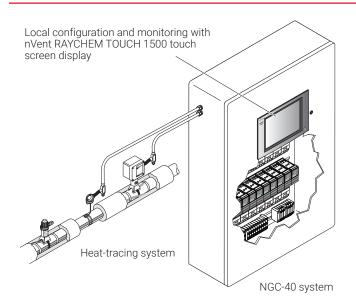


# **CONNECT AND PROTECT**

# Panel mounted advanced modular heat-tracing control system


#### **PRODUCT OVERVIEW**



The nVent RAYCHEM NGC-40 is a multipoint electronic control, monitoring and power distribution system with a unique single-point controller architecture providing the most reliable central control and monitoring solution for your Heat Management System.

By taking advantage of innovative modular packaging techniques, the NGC-40 system provides configuration and component flexibility so that it may be optimised for a customer's project specific needs.

#### Control modules: NGC-40-HTC & NGC-40-HTC3



The NGC-40 uses a single controller module per heat-tracing circuit for maximum reliability. The NGC-40 control system can be powered between 100 to 240 Vac, while mechanical contactors (EMRs) or solid-state relays (SSRs) allow circuit switching up to 60 A at 600 Vac.

There are dedicated control modules available for single phase (NGC-40-HTC) and three-phase (NGC-40-HTC3) heat-tracing circuits. The NGC-40 control modules include ground-fault detection and protection. The control modules guarantee precise single phase and three-phase line current measurements. Up to eight (8) temperature sensors (RTDs) can be used for each heat-tracing circuit allowing a variety of temperature control, monitoring, and alarming configurations. The NGC-40 provides alarm outputs and digital inputs. The alarm output can be used to control an external annunciator.

The digital input is programmable and may be used for various functions such as forcing outputs on and off or generating alarms, making the system more flexible to match each customer's specific needs.

#### Safety temperature limiter: NGC-40-SLIM



The NGC-40 has a certified safety temperature limiter module.

The module can be used with up to 3 temperature inputs for three phase heat-tracing circuits. The limiter can be associated with a NGC-40 controller and use current information for latching the trip functionality. The front panel of the limiter module has LED indicators for various status conditions. The front panel also provides a button to confirm new set trip point, a reset trip button and a reset alarm button. The module has one output for the contactor and one output for external alarm annunciation. The safety temperature limiter can be reset via the digital input, the user interface nVent RAYCHEM TOUCH 1500 and nVent RAYCHEM Supervisor.

RAYCHEM-DS-EU1442-NGC40-EN-2401 nVent.com/RAYCHEM 1

## IO module: NGC-40-IO



In addition to hardwiring an RTD directly into a Heat Trace Control module, RTDs can be wired to Input/output modules (NGC-40-IO) within the panel and assigned to heat-tracing circuits through software. This means that a NGC-40 system can be optimised for the specific application needs. Each IO module accepts up to four additional RTD inputs.

#### RMM2



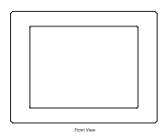
The NGC-40 works with the MONI-RMM2 module. Each RMM2 module installed in the field can accept up to 8 RTDs. 16 RMM2 Modules can be daisy chained together via RS-485 for a total of 128 temperature inputs. Since multiple RMM2s can be networked over a single cable to the NGC-40, the cost of RTD field wiring will be significantly reduced.

#### Communication module: NGC-40-BRIDGE



The NGC-40 system supports multiple communications ports, allowing serial interfaces (RS-485 and RS-232) and network connections (Ethernet) to be used with external devices. All communications with the NGC-40 panel are accomplished through the NGC-40-BRIDGE module which acts as the central router for the system, connecting the panel's control modules, IO modules, safety limiter modules, RMM2 Modules, as well as upstream devices such as TOUCH 1500 touch screen, Supervisor and Distributed Control System (DCS). Communications to devices external to the NGC-40 panel are done via Modbus® protocol over Ethernet, RS-485 or RS-232.

#### **nVent RAYCHEM TOUCH 1500**



The nVent RAYCHEM TOUCH 1500 is a panel mounted display used in conjunction with NGC-20 and NGC-40 Control and Monitoring Systems devices. The TOUCH 1500 is rated IP 65 (NEMA 4) and can be mounted both indoors and outdoors. The TOUCH 1500 kit includes all hardware required for mounting in a suitable electrical panel. TOUCH 1500R, a remote version of TOUCH 1500, is also available as a standalone solution for applications in which the controllers are not in the same location as the user interface.

#### Make Your Systems Talk!

Now more than ever, open communication systems, data integration, easy configuration and real-time monitoring are critical components of running an industrial installation. With the latest TOUCH 1500 software, nVent offers the full data integration of its heat tracing systems with process control systems, allowing for the reduction of maintenance and energy costs and, consequently, increasing process productivity. TOUCH 1500 to DCS means "data a la carte." The heat tracing data you want, in your preferred format for your DCS system.

#### **nVent RAYCHEM Supervisor software**



The nVent RAYCHEM Supervisor software package provides a remote, graphic interface for the NGC-40. The software allows the user to configure and monitor various NGC systems from a central location. It also provides an audible alarm tone, acknowledges and clears alarms; and contains advanced features such as data logging, trending, implement changes in batches, and other useful functions. Users can access all information from anywhere in the world, making Supervisor a powerful management tool for the entire Heat Management System.

## **PRODUCT SPECIFICATIONS**

Electromagnetic compatibility		
Emissions	EN 61000-6-3	
Immunity	EN 61000-6-2	
Supply voltage	24 Vdc +/- 10%	
Internal power consumption	< 2.4 W per module	
Ambient operating temperature	-40°C to +65°C (-40°F to +149°F)	
Ambient storage temperature	-40°C to +75°C (-40°F to +167°F)	
Environment	PD2, CAT III	
Maximum altitude	2,000 m (6,562 ft)	
Humidity	5 – 90% non-condensing	
Mounting	Din Rail – 35 mm	
Can networking port		
Туре	2-wire isolated CAN-based peer to peer network. Isolated to 24 Vdc – verified by 500 Vrms dielectric withstand test	
Connection	Two 8-pin RJ-45 connectors (both may be used for Input or Output connections) Protocol Proprietary NGC-40	
Topology	Daisy chain	
Cable length	10 m (33 ft) maximum	
Quantity	Up to 80 HTC/HTC3 and IO modules per network segment	
Address	Unique, factory assigned	
Connection terminals and housing		
Wiring terminals	Spring-type, 0.5 to 2.5 mm <sup>2</sup> (24 to 12 AWG)	
Housing size	45.1 mm (1.78 in) wide x 87 mm (3.43 in) high x 106.4 mm (4.2 in) deep	
NGC-40-HTC/NGC-40-HTC3		
Temperature sensors	Type 100 $\Omega$ platinum RTD, 3-wire, $\alpha$ = 0.00385 ohms/ohm/°C. Can be extended with a 3-conductor shielded cable of 20 $\Omega$ maximum per conductor 100 $\Omega$ , Ni-Fe, 2-wire. Can be extended with a 2-wire shielded cable of 20 $\Omega$ maximum per conductor	
Quantity temperature sensors	One per NGC-40-HTC/HTC3 module	
Measuring range	Temperature range from -80°C to +700°C (-112°F to 1292°F)	
Current measurement	Internal to the module	
Current measurement NGC-40-HTC	1 for single-phase line current measurements, 60 A, +/- 2% of range	
Current measurement NGC-40-HTC3	3 for three-phase line current measurements, 60 A, +/- 2% of range	
Ground-fault	1 for ground-fault measurements, 10-250 mA, +/- 2% of range	
Alarm relay	Dry contact relay (voltage free). Relay contact rated 250 V/3 A 50/60 Hz (EC) and 277 V/3 A 50/60 Hz (ccsAus). Alarm relay is programmable. N0 and NC contacts available.	
Contactor output relay	Relay contact rated 250 V/3 A 50/60 Hz (EC) and 277 V/3 A 50/60 Hz (cCSAus).	
SSR output	12 Vdc @ 45 mA max per output	
Digital input	Multi-purpose input Multi-purpose input for connection to external dry (voltage-free) contact or DC voltage. May be user programmable for: not used/force off/force on functions. It can be configured to be active open or active closed.	

RAYCHEM-DS-EU1442-NgC40-EN-2401 nVent.com/RAYCHEM | 3

## NGC-40-SLIM

Conditions of use	See installation instructions	
Measuring range	Temperature range limiter from +50°C to +500°C (-22°F to 932°F)	
Temperature sensor	Type: 100 $\Omega$ platinum RTD, 3-wire, $\alpha$ = 0.00385 ohms/ohm/°C. Can be extended with a 3-conductor shielded cable of 20 $\Omega$ maximum per conductor. Quantity: 3 per NGC-40-SLIM module.	
Digital input	Used for resetting the safety temperature limiter remotely. The Digital Input will be for connection to external dry (voltage free) contactor or DC voltage. The input shall be 5 – 24 VDC/1 mA max with 100 ohms of loop resistance and configured as active low.	
NGC-40-IO		
Temperature sensors	Type 100 $\Omega$ platinum RTD, 3-wire, $\alpha$ = 0.00385 ohms/ohm/°C. Can be extended with a 3-conductor shielded cable of 20 $\Omega$ maximum per conductor 100 $\Omega$ , Ni-Fe, 2-wire. Can be extended with a 2-wire shielded cable of 20 $\Omega$ maximum per conductor.	
Quantity temperature sensors	Up to four wired directly to each NGC-40-IO module	
Alarm relay	Dry contact relay (voltage free). Relay contact rated 250 V/3 A 50/60 Hz (EC) and 277 V/3 A 50/60 Hz (cCSAus). Alarm relay is programmable. N0 and NC contacts available.	
Digital input	Multi-purpose input for connection to external dry (voltage-free) contact or DC voltage. May be user programmable for: not used/force off/force on functions. It can be configured to be active open or active closed.	

## NGC-40-BRIDGE

	Communications COM1, COM2	Communications COM3
Туре	2-wire RS485	RS232
Cable	One shielded twisted pair	Custom TTC# 10332-005
Length	1,200 m (4,000 ft) maximum	15 m (50 ft) maximum
Quantity	Up to 255 devices per port	1
Data rate	9600, 19.2K, 38.4K, 57.6K, 115.2K baud	9600, 19.2K, 38.4K, 57.6K, 115.2K baud
Data bits	7 or 8	7 or 8
Parity	None, even, odd	None, even, odd
Stop bits	0, 1, 2	0, 1, 2
Tx delay	0 - 5 sec.	0 - 5 sec.
Protocol	Modbus RTU or ASCII	Modbus RTU or ASCII
Connection terminals	Spring-type terminals	RJ-11

#### **Ethernet**

Туре	10/100 BaseT Ethernet network
Length	100 m (328 ft)
Data rates	10 or 100 MB/s
Protocol	Connection terminals
Connection terminals	Shielded 8-pin RJ-45 connector on front of module

## NGC-40-PTM

Connection terminals	Spring-type, 0.5 to 2.5 mm $^2$ (24 to 18 AWG). As the current to the modules require up to 2.05 A @ 24 Vdc (20 modules - see CAN Bus connection diagrams) the minimum wire size to the module shall be 1.0 mm $^2$ (AWG18)
CAN networking and module Power	Two RJ-45 connectors, one each IN and OUT. Provides CAN bus signals and 24 Vdc power.

RAYCHEM-DS-EU1442-NgC40-EN-2401 nVent.com/RAYCHEM | 4

#### **TOUCH 1500**

General		
Area of use	Non-hazardous, Indoors (IP65, NEMA 4)	
Supply voltage	10 - 30 Vdc	
Amperage rating	Steady state 1.8 A	
Surge current	16 A	
Operating temperature	0°C to +50°C (32°F to +122°F) w/o space heater, -30°C to +50°C (-22°F to +122°F) using space heater and screen cover	
Storage temperature	-20°C to +60°C (-4°F to 140°F)	
Dimensions	449.9 mm ( W) X 315.6 mm (H) X 141.7 mm (D)	
Relay outputs	One Form C relay rated at 12 A @ 250 Vac. Relay is used as a common alarm. To be ordered separately	
Display	LCD is a 15-in XGA, color TFT transflective device with integral CCFL backlight Touch Screen 4-wire resistive touch screen interface for user entry	
Network connection		
Local/Remote port	RS232/RS485 ports may be used to communicate with host (Supervisor Software) or DCS 9 pin D sub male	
Remote RS485	2-wire isolated, 9 pin D sub male Data rate 9600 to 57600 baud Maximum cable length not to exceed 1200 m (4000 ft). Cable length to be shielded, twisted pair.	
Field port	RS485, 2-wire isolated, used for communication with external devices, such as RS485 NGC-40-BRIDGE and NGC-20. Maximum cable length not to exceed 1200 m (4000 ft). Cable to be shielded twisted pair. Signals 2-wire isolated, 9 pin D sub male Data rate to 9600 baud	
LAN	10/100 Base-T Ethernet port with Link and Activity Status LEDs (X2)	
USB ports	USB 2.0 Host port Type A receptacle (X4)	

## **APPROVALS**

For use in ordinary (non-hazardous) area

When system is applied to heat tracing circuits in hazardous areas, hazardous area approved sensors need to be used.

#### Temperature classification

т 1

#### **Product certification**











More details about product certification, approvals and conditions of safe use are available in the installation manual at www.nVent.com/RAYCHEM.

RAYCHEM-DS-EU1442-NGC40-EN-2401 nVent.com/RAYCHEM | 5

#### **ORDERING INFORMATION**

Product Name	Description	Part Number
NGC-40-HTC	NGC-40 single phase heat trace control module	10730-003
NGC-40-HTC3	NGC-40 three phase heat trace control module	10730-004
NGC-40-SLIM	NGC-40 Safety Temperature Limiter	1244-010700
NGC-40-IO	NGC-40 Input - Output Module	10730-001
NGC-40-BRIDGE	NGC-40 Communication Bridge Module	10730-002
NGC-40-PTM	NGC-40 Power Termination Module	10730-005
TOUCH 1500-EX	TOUCH 1500 combined computer and 15" touch screen. Alarm output embedded in unit, ATEX / IECEx Zone 2 approved	10332-036
TOUCH 1500-EX-R	TOUCH 1500 in safe area enclosure for remote mounting on wall	10332-037
NGC-40-CAN05	NGC-40 CAN Cable Length 5"	20578011-005
NGC-40-CAN48	NGC-40 CAN Cable Length 48"	20578011-048
NGC-40-TB	CANbus termination plug	10392-043
MONI-RMC-PS24	24 Vdc Power supply	972049-000

## **North America**

Tel +1.800.545.6258 Fax +1.800.527.5703 thermal.info@nVent.com

## **Europe, Middle East, Africa**

Tel +32.16.213.502 Fax +32.16.213.604 thermal.info@nVent.com

## **Asia Pacific**

Tel +86.21.2412.1688 Fax +86.21.5426.3167 cn.thermal.info@nVent.com

## **Latin America**

Tel +1.713.868.4800 Fax +1.713.868.2333 thermal.info@nVent.com



Our powerful portfolio of brands:

CADDY ERICO HOFFMAN RAYCHEM SCHROFF TRACER